
The Inland Son Control



THE OFFICIAL NEWSLETTER OF IKS
ISSUE 260
JANUARY



Sunday, January 27 5349 Jasper Lane Riverside 92506

951.781.3887

Larry & Debby Leverett, hosts

AROUND THE OVAL POND

The IKS Board generally meets on the first Sunday evening at 5:00 or 6:00 pm; they share hosting the meetings and providing simple refreshments. Members are welcome to attend, but should let the hosts know their intention to do so.

The **December 2** Board meeting was hosted by the Kushners; 11 attended.

- November 18 meeting at the Malls' in Temecula: We had a turnout of 72, including several of our newest members. We were pleased to see the Hunters after Rachel's back surgery, and Steve & Lily Rhodes, who we haven't seen in a long time; Brian & Shelly DeLeon were our guests. Great food as usual! The Koi Races were well received: Deanna Fales was the only bettor on the wining koi in one race and had a \$32 return.
- *Membership* is up to 95, with 23 new members in 2018; 28 paid dues at the November meeting. Renewals were due January 1.
- Meeting Dates: January 27 meeting will be hosted by Larry & Debby
 Leverett in Riverside; Orville Hanson will discuss how to remove DOC
 from pond water and adding Japanese elements to your pond. •Hosts are
 needed for February forward.; call Ed Kushner to volunteer.
- *Koi Rescue:* •Ed has about twenty 4-6" and five 20" koi left in QT; *Vic-ki Grunewald* took three. •Ed found 15' diameter pools, 4' deep, for \$262; we need one for Auction quarantine. •More rescues coming.
- *Koi Auction:* Scheduled for June 1, if no other koi dates conflict. Nick Milfeld and Larry Leverett will be co-chairs. •Besides rescued koi, members may also bring fish, with a limit of five per member.
- Norco HS Pond Project: Norco students are working on the bottom
 drain and framed their pond with railroad ties; when the ties are all in
 place Larry and Eric Triplet can start work on building a waterfall.
 Theo has cut PVC pipe and drilled the holes, as the school does not
 have an adequate drill press; the students will do the gluing and
 attach the end caps.
- New Business: Larry proposed we contact Tim Graham (website is "Yard and Garden Guru") and see if he is willing to mention IKS or include a link to us. Brenda volunteered to contact Tim. [https://yardandgardenguru.com].
- Next Board meeting: Sunday, February 10, at 5pm, at the Broomfields' in Claremont. Future Board dates are:

March 10 Board Meeting ~ hosted by Larry & Debby Leverett April 7 Board Meeting ~ hosted by Brenda Aker May 5 Board Meeting ~ hosted by Theo & Jeanne Zoetemelk

sThe Board was adjourned at 6:35pm.



Officers, Directors & Help-Line

BOARD OF DIRECTORS 2019

President: Linda Kushner ~

951.520.0092 ~ lindakushner@inlandkoisociety.org

<u>Vice President</u>: **Ed Kushner** ~ Meeting Sites & Speakers Web Liaison ~ Koi Re-Homing ~ Pond Tour Co-Chair 951.520.0092 ~ edkushner@inlandkoisociety.org

Secretary: **Monica Dirac** ~

909.887.7497 ~ monicadirac@aol.com

<u>Treasurer</u>: Nick Milfeld ~ Membership

951.780.7395 ~ nickmilfeld@inlandkoisociety.org

Newsletter Editor: Peggy Milfeld

951.780.7395 ~ peggymilfeld@inlandkoisociety.org

Director: Brenda Aker ~

c 951.316.0263 ~ BrendaAker@inlandkoisociety.org

<u>Director</u>: **Ed Broomfield** ~ *Koi Health Advisor* c 909.519.7026 ~ EdBroomfield@inlandkoisociety.org

<u>Director</u>: **Deanna Fales** ~ Raffles

951.279.0181 ~ DeannaFales@inlandkoisociety.org

<u>Director</u>: **Rob Fales** ~ *Pond Tour Co-Chair* 951.279.0181 ~ robfales@inlandkoisociety.org

<u>Director</u>: Larry Leverett ~ Properties Manager 951.781-3887 ~ larryleverett@inlandkoisociety.org

<u>Director</u>: **Theo Zoetemelk** ~ *Buffet & Banquet Supplies* 951.735.9896 ~ theozoetemelk@inlandkoisociety.org

Director: Position Open

IKS HELP LINE

Koi Health ~ *K.O.I. Rep*.: **Spike Cover** ~ 949.855.2371

AKCA Representative ~ Mac McClain 951.398.7048 macmcclain@inlandkoisociety.org

<u>Librarians</u>: Books & Videos listed on IKS website **Jim & Tess Poyle** ~ 951.797.3007

Database: **Orville Hanson** ~ 951.682.3107

Web Master: Alecia Everett ~ ikswebmaster@yahoo.com

<u>Badges</u>: Jack Marrin ~ 909.792.3603 ~

jackmarrin@inlandkoisociety.org

Sunshine: **Francine Hoffman** ~ 951.781.8209

- When calling our volunteers, you might get a recorded message. Please suggest a time when you're home to receive a return call, or when you would like to call back.
- Remember that phone advice is given based on your input; the ultimate responsibility for treatment remains with you.
- •You can call our Librarians to request information on a particular topic and they will bring it for you to the next meeting, or make other arrangements to get it.

Larry & Debby Leverett, Riverside

We can't say what the weather will be for our January meeting, but if it's anything akin to what's projected for this mid-month, we're prepared to stay indoors. *Larry & Debby Leverett* are the only members we know who have a clean enough and empty enough garage to host a sit-down audience of 50 to 60 people; in fact, I think their record was closer to 70! That means, of course, that we'll still all need to bring our chairs, along with something for the buffet lunch. It's a time for great soups and chili and other comfort foods. *Yumm!*

Most of us have been to the Leveretts' before, but for our new members I'll share some history. Larry & Debby have been IKS members for over 20 years and are committed to koi. Larry served two terms as president, and was then elected Chairman of the AKCA, our parent organization, and he was a dynamic and energizing force in the association. At that time, Larry's pond was a recycled fiberglass spa but, in all the years since, they haven't been able to come up with a photo of it! It was one of five ponds featured in the first IKS pond tour in 1997, and Larry was notorious for being the national leader with a 375-gallon pond! But that pond grew some of the biggest koi in the club, eight or nine jumbos rubbing shoulders as sardines, and was joked that if one wanted to turn around, it had to ask the others to hold still.

Our club was small when they joined, and Larry was committed to promoting and growing it; he was instrumental in organizing the first pond tour, for which he was chairman. He got us involved



DIRECTIONS FROM THE 91 FWY:

- Exit off Fwy 91 at Central Ave and go east.
- Left on Fairview, past 2 stop signs to Cornwall.
- Forced right on Cornwall, quick left on Shoemaker.
- Forced right on <u>Jasper</u>, and <u>5349 Jasper Lane</u> is the second house on the right.

DIRECTIONS FROM THE 215 FWY:

- •Exit off I-215 on Alessandro and head west.
- •Right on Fairview and continue as stated above



with the Riverside Community Flower Show: each year we set up a display pond at the show to promote the club and our tour or auction. He did water plant seminars for them, always takes top awards for something, and is the only guy we know who, for want of a knife for a koi autopsy, will bite the head off! *Go ahead. Ask.*

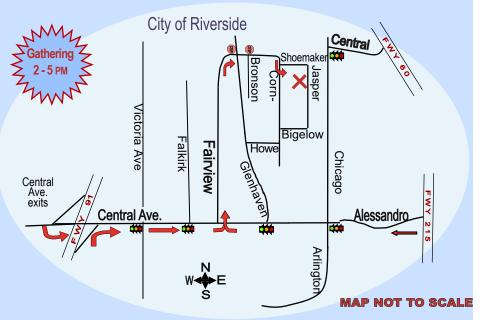




In 2007, with their house being remodeled, they removed the spa. Larry built the present 4,000-gallon concrete pond with an *AKCA Guide to Pond Construction* in his hip pocket: he did everything "by the book." Two 4-inch bottom drains and a 3-inch skimmer gravity flow to a 300-gallon vortex with a micro-screen pre filter. There are two 1/4 hp *W*^mLim pumps that push half the water to a 300-gallon sand and gravel filter; the other half moves through an 82 watt UV light. The water goes through a 300-gallon moving bed bio filter with an air pump, which keeps the bio media moving at all times. From these filters, the water flows to two waterfalls and back to the pond.

In 2012, Larry rebuilt a 400-gallon quarantine tank by his orchid house, a rockscaped corner with waterfalls; it's at your left as you enter the garden gate. It has a 1/8 hp pump, a Bio Force 2000 filter, and a 40 watt UV light.

Orville Hanson will be our speaker, discussing how to remove dissolved organic carbons (DOC), and how to add a Japanese look to your pond. Orville has been keeping koi for 30 years, after becoming interested in them during numerous trips to Japan. After retiring from the Department of Defense, where he analyzed the performance of combat systems for the Navy, he became active in the Inland Koi Society. He has applied his engineer's training and knowledge to compare the many koi pond filtration systems and their components, which he has shared with us in the past.



New Members for your Directory...

Inland Koi Society Club Membership Renewal Time

If you set aside your November newsletter without returning the preprinted Renewal Form that was enclosed, please look for it now and send it in...or bring it to the January meeting. No longer in the newsletter? Maybe it's with your unpaid bills...?

Listed are the 38 RENEWALS received to date, as well as new members. I would really like to publish the 2018 Directory before the March meeting, and those whose dues have not been received would be deleted. Please don't let that be you! Thank you!

Atkiss, Paul & Cheryl Broomfield, Ed & Louise Brown, Ed & Trina Chandler, Don & Brenda Coby, Tony

Cover, Spike & Ginger Fales, Rob & Deanna Frady, Mike & Carolyn Grunewald, Vicki Halterman, Perry & Janice

Hamilton, Carole Hanson, Orville Henry, Bob & Bonnie Hoffman, Francine Hunter, Phil & Rachel

Hurley, Steve & Patricia Lei. William & Donise MacLaren, Ed & Lynn Mall, Jerry & Pat Milfeld, Nick & Peggy

Mouw, John & Cricket Murakami, Ken & Donna Nyirady, Steve & Laura Parks, Gary & Janet Poyle, Jim & Tess Rein, Lloyd & Joy Rhodes, Steve & Lily Richardson, Wayne Ross, Tom & Zuma Rowland. Audrey

Simmons, Bob & Vickie Thompson, Denny & Carole Walters, Bob & Martha Watson, Alvin & Darlene Wolf, Larry & Dorothy

Wright, Tom & Tee Yelenich, Ron & Jessica Zoetemelk, Theo & Jeanne

NEW MEMBERS:

Stevens, Wally (10/28/18) Austin, Janice (11/18/18) Trubs, Mike (11/18/18)

HONORARY MEMBERS:

Houston, Kelly Pierce, Al & Tamsie Svelan, John

[44 to date]



Bordered by railroad ties, the digging is done. Marking is for a bottom drain; there will be a skimmer at the near end, a waterfall at the far end. A liner has been donated. Kids still need to pour a 3' walk on one side and make space for the equipment.

WELCOME TO OUR NEWEST MEMBERS!

Write these folks into your Directory, seek them out at meetings, and make them welcome! More than fellow members, make them friends!

10/9/2018 ~ Margaret (Peggy) Carlson ~ Referred by Ed Brown 23648 Hillview Road ~ San Bernardino CA 92404 909.804.8362 ~ carlsoncasinoparties@gmail.com

10/15/2018 ~ **Karim Toursarkissian** ~ *Referred by Ed Brown* 40601 Normandy Road ~ Beaumont CA 92223 909.363.5828 ~ DRT0125@me.com

10//28/2018 ~ Wally Stevens ~ Referred by KCSD 2323 Maxon Street ~ Oceanside CA 92054 760.521.7238 ~ no email

11/18/2018 ~ Janice Austin ~ Referred by Ed Brown 11831 Peach Tree Circle ~ Yucaipa CA 92399 909.855.2646 (H) ~ JCA.YUC@gmail.com

11/18/2018 ~ Mike Trubs ~ Referred by Ed Brown 527 Tivoli Court ~ Hemet CA 92543 714.363.2563 (H) ~ Trubs13mdo@gmail.com

New Members: Our Member Directory includes photos of members. If you won't be able to attend meetings for a while, please send me a selfie so you can at least be included in the April 2019 update, and we'll be able to recognize you when we do meet!

Email photos to Peggy at peggymilfeld@inlandkoisociety.org

Norco High School Pond Project

Most of you know that, over the last few months, IKS has partnered with the Norco High School to build a koi pond, with the students providing grunt work, members and suppliers donating materials, and last year's unused scholarship funds covering some incidentals.

On Thursday, January 10, Theo Zoetemelk, Tom Wright, Eric Triplett, Dianna Fales and Larry Leverett met at the Norco campus to go over the next phase of construction for the students.

The kids are doing the construction, with guidance from us on how to properly build their koi pond. In the past few months, they have been digging the pond — about 10' x 12' or 14' — and building four 55-gallon barrel filters, complete with up-flow and air-grid plumbing designed by Burt Ballou, with templates from Theo. Theo has been instructing the students on drilling holes and gluing PVC pipe.

At present, they are getting ready to install the bottom drain and skimmer, and to connect those two to an in ground vortex. They will also pour a concrete pad at the far end for the waterfall and barrel filters.

It is slow going, but part of the deal with the school is that the students do all of the work so they learn and we just guide them. We have some dealers and members donating some parts along with the club donation. The kids are as excited as their teacher was with the whole proposal, and the IKS members involved are enjoying the growing relationship with both.

We have documented all the steps and will be putting together a step-by-step guide for other clubs across the United States to use to help other high schools that want to build koi ponds.

~Larry Leverett

Thanksgiving at the Malls... is the traditional close to our year. We love the trek into the hills of Temecula, if only for the wonderful hospitality and beautiful setting we find there. Our hosts,

Jerry & Pat Mall, go out of their way to make us welcome.

Our dining hall is the polished cement-floored, fully finished garage, set with linen-dressed tables and centerpieces on each, with seating for all 72 of us. There's even a table in the lower garage, and even the five resident cars are decked out in Fall colors. Jerry directs the "valet parking" venue, finding spaces for every vehicle along one of several drives, supervising and greeting everybody, usually from the comfort of his golf cart. He might even offer rides for the weakkneed!

Presiding over the kitchen is Pat, while a couple of the early-arriving ladies help arrange our feast offerings on the counters in a logical

progression for a buffet: plates and appetizers, then all the salads, sauces, veggies and miscellaneous other sides. The central island is reserved for main dishes — the bird and ham, dressings and gravy. The outside wall has a sink surrounded by more counters, with a window looking east over the valley below; there you dish up the mashed potatoes and yams and wish you had another plate! And there's

not a tempting dessert in sight — unless, of course, you already know about the little utility room on the far side of the garage, where the long counter overflows with cakes and pies, cookies and other surprises. I think some in the know use it as a happy hour room, sneaking snacks before dinner is served!

Presiding over this meeting is the last act of the term for our President. *Linda Kushner* greeted everyone and excused tables for lunch once the kitchen was ready. It gets a little crowded while everyone is standing in line for the buffet, but the air is filled with friendly chatter. Some wisely waited at table until the line was reasonably shortened, and others used the time to turn in their renewal forms or continue exploring.

After lunch, Jerry talked a bit about the pond and property. There are 20 acres here and it's a lot of work to maintain it all. Besides the house and surrounds, there are 1800 avocado trees and 600 citrus. A few years ago Jerry replaced many trees with new improved strains; in one year he harvested 100,000 pounds of avocados. Something Jerry didn't share this time was the *Blizzard of 2014*: On December 30, 2014, a mini hurricane blew through the area, bringing eight inches of snow. They

were actually snowed-in until the third day! High winds tore the tops off eucalyptus and avocado trees, and it took five weeks to pick up the debris and clean up the trees. An area nearby had 18 inches!

The Malls started building their home in 2000, and moved in in 2004. The pond was started when the house was almost finished: the builder researched designs and filtration with Inland Koi, and then built it. It's a spray-on liner over concrete—12,000 gallons, sparkling clear, with 30 koi; all but one are females and the largest is 30-35 pounds. Two of Jerry's koi have "disappeared" and he's seen a photo of them in someone else's pond; surprisingly perhaps, for whoever has them, they are gone "with my blessing."

There are two complete systems here, Nexus bead filters, UVs and more, in a beautiful pump room, and they work hard to keep up with the fish waste. Jerry used to feed his koi grow food for eight months, using 10 pounds of food a week, and then let them hibernate for four months. This year he weaned them off that heavy diet, feeding them "when I get around to it," not regularly. Whether or not it's the change in diet, this is the first year he didn't have to pull any of the fish to give them shots for one thing or another.

After lunch, Nick handled Elections, but it didn't take long; the

ballot was approved almost unanimously. I do encourage any who can to find even a small way to serve the club. *Mac McClain* was also with us, bringing news from AKCA as our representative. He finally received the certificates of recognition for the 2018 Koi Person of the Year — *Spike Cover*, who was not present — and the Koi of the Year — an 18-inch *Doitsu Showa* belonging to *Peggy Milfeld*.

Last bits of business before the games included recognizing November and December birthdays, drawing names for the centerpieces, and a few announcements. Pat snuck off to the kitchen — I hope with helpers — and had leftovers packaged and empty dishes ready to go home. Such a lovely hostess! Finally...Larry and helpers set up the Koi Races track. In six heats, the six koi were urged on with enthusiasm, but the highlight came when *Deanna Fales* was the only backer on the winning fish, and she

pocketed \$32!





So, 2018 is over for us, and we look forward to a new year. *Ed Kushner* will work over the holidays to fill next year' meeting calendar, and he'll be looking for hosts. If you're ready to have the club over, contact him or note your preferred month on your renewal form. And set aside Saturday, June 1, for our Koi Auction & Used Equip-

our Koi Auction & Used Equipment Sale — we'll need lots of workers! With that...we'll see you in January at *Larry & Debby Leverett*'s... and if it rains, we'll gather in the garage again!



Help Requested / Needed ...

REGARDING PAGE 7 ARTICLE: KHV TESTING

K.O.I. asked one of our leading KHV researchers, Ling Jin, to write this white paper explaining KHV testing. It explains how to detect infection and what each test accomplishes. This is valuable information, and we want to get it into the hands of every koi hobbyist. ~Karen Pattist, K.O.I.

[For space, I have sacrificed the extensive list of References and removed all internal references to them to make it easier to read. I will send the complete PDF file to anyone who requests it. ~Ed.]

We've had a message from Spike Cover requesting some help:

You know that KCSD's annual koi show is March 2-3 at the Del Mar Fair Grounds. Once again, that club has graciously offered K.O.I. display space to promote our organization. In the past I have manned the display myself and it's been fun.

However, I've got a bit of a health problem that MAY keep me from doing that this year. Right now it seems that I'll be able to attend and contingency plans won't need to be implemented. But, since this is a *big* show and they are always *so good* to offer us space, K.O.I. would certainly like to have a presence there.

So I'm wondering: if I can't make it, would any of you CKKs and/or KOI members be willing to help out? Here's what that would likely entail:

- Someone would need to pick up the display (not a lot of it) from me, take it to the show Saturday morning (March 2) and set it up. I live in Mission Viejo, right off the I-5 freeway near the I-5 and I-405 intersection. *And/or...*
- Take a turn monitoring the display. If we get four volunteers, each could do 3–4 hours Saturday or 2.5–3 hours Sunday. If we can get more than four volunteers, we could have multiple folks manning the display at the same time. *And/or...*
- Take the display down and bring the stuff back to me.
- I have all the "goodies" and can tell you what you'd need to do while monitoring the display. It wouldn't be difficult. Plus it's kinda fun!
- If you just want to transport and/or set up the display, that would also be helpful.

If you have the time and the inclination to help, please let me know. Again, I'll likely be able to do this myself and this is only a contingency plan, just in case I need to play "sickie" on those two days.

Thanks in advance.

Spike Cover ~ 949.855.2371 ~ scover1@cox.net









KHV TESTING

This mini-review on KHV latent infection is written for the koi hobbyist and koi breeders to better understanding of latent KHV infection diagnosis. Different diagnostic methods are described for screening KHV latent and active infections. $\sim LJ / K.O.I.$

Introduction

Cyprinid herpesvirus 3 (CyHV-3), commonly known as koi herpesvirus (KHV), is a highly contagious pathogen of *Cyprinus carpio*, including common carp and koi. KHV belongs to *Cyprinivirus* genus from the *Alloherpesviridae* family in the order of *Herpesvirales*. KHV infection is characterized by white mottling of gills, gill hemorrhage, sunken eyes, and pale patches along with blisters on skin in koi. Fry are more susceptible to KHV and may have 70-100% mortality upon exposure.

Similar to other members of *Herpesviridae* within the order of *Herpesvirales*, KHV can also establish life-long latency in symptomatic or asymptomatic recovered koi. During latency, the KHV genome is the only component of the virion (Fig. 1) hidden in the latently infected cells, i.e., there is no capsid or envelope present in the cells.

KHV latency can often be reactivated under stress conditions, such as heat stress, poor water quality, shipping or injury. Infectious virions can be produced from KHV reactivation, which can cause disease and transmit to naïve fish. Outbreaks of KHV often occur in the spring and summer months when water temperatures rise suddenly, or during transportation. Latent infections can sometimes also be experimentally reactivated by raising tank water temperature by 1°C per day from 14°C to 23°C (or 57.2°F to 73.4°F). In general, koi with KHV latency can live healthy lives and may experience KHV reactivation without showing clinical signs. However, KHV carrier (latently infected) koi could die from KHV reactivation under certain stress conditions.

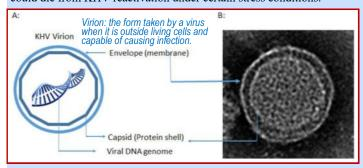


Figure 1. Structure of KHV virion.

A: Schematic of KHV virion, which consists of viral genome encapsided by capsid and viral envelope (similar to celluar membrane).

B: Herpesvirus vrion taken by Transmission Electron Microscope, which shows capsid & envelope. Viral genome is inside the capsid.

Active and Latent KHV infection:

Active KHV infections occur when KHV virions are produced and cause damage to tissues (Fig. 2). Acute infections normally last 1-2 weeks. Following the acute infection, koi either survive or die. The survival rate of adult koi is higher than that of fry, which may have over 70% mortality. Some infected adult koi may show no signs of KHV infection. However, all exposed koi will become latently infected by KHV, no matter whether clinical signs are observed or not. The latently infected koi can live the same normal life as an un-infected koi and produce no KHV virions (Fig. 1). Koi with KHV latency are difficult to differentiate from KHV-free koi. During KHV latency, only the viral genome is maintained in the latently infected lymphocytes, which can be sampled from blood (Fig. 2). Upon exposure to KHV, koi also produce antibodies specific to KHV. The antibodies are normally detectable within 2-3 weeks to 12 months following initial infection.

Detection of Active KHV infection:

PCR test: Detection of KHV during active infection can be done by detecting the viral genome in the infected tissues. Many tissues, such

as gills, spleen, kidney and brain, are susceptible to KHV during acute infection, and can be used for KHV genome detection. During acute infection, viruses are shed in the skin and fecal materials, which can also be used for KHV diagnosis.

Virus isolation: Virus isolation is a traditional method used for detection of infectious virion in the infected fish. The best sample for virus isolation is the tissues showing lesions. This method takes several days to perform and is not commonly requested by clients or clinician.

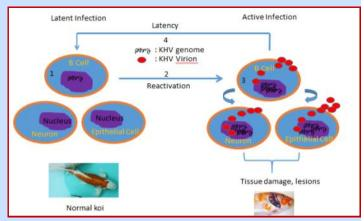


Figure 2. Latency and Reactivation cycle of KHV infection in latently infected koi.

- 1: KHV genome resides in the B cell nucleus during latent infection.
- 2: Stressors, such as heat, injury and poor water quality, trigger KHV reactivation.
- 3: KHV virions (including viral genomes) are made during KHV reactivation and spread to permissive tissues, such as gills and brain, and cause tissue damages.
- 4: KHV infection is controlled by the host immune system; KHV resumes latency and hides in the B cells again.

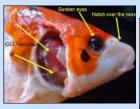
Detection of Latent KHV Infection:

PCR: During latent infection, only the viral genome is present in some of the lymphocytes. To determine if a koi is a KHV carrier, white blood cells from the peripheral blood can be sampled and tested by PCR using KHV specific primers. Testing WBC for KHV latency is available at Oregon Veterinary Diagnostic Lab (OVDL) via special request.

ELISA: Latent infection can also be determined by detection of KHV specific antibodies using ELISA. If the koi has anti-KHV antibodies in the blood, it will strongly suggest the koi has been exposed to KHV and the koi is a carrier. The ELISA test for KHV is available at UC Davis.

Serum Neutralization (SN assay): Similar to ELISA, antibodies produced post-KHV infection can be tested against KHV in the tissue culture. If protection against KHV infection in KF-1 cells is found, it suggests anti-KHV antibodies are present in the blood and the koi is a carrier. The SN for KHV can be requested at UGA and OVDL. *Note:* KHV latent infections cannot be detected by PCR testing of gill snips, vent swabs or fecal examination unless the latent viral DNA has been reactivated and produces infective virions. Detection of the KHV genome in the gill snips, gill swabs or vent swabs suggests an active infection of KHV.

Visible KHV:



Sunken eyes, gill necrosis, skin lesions...





Quality Japanese Koi & Pond Supply



Importers of high quality Japanese koi. Complete line of koi & pond supplies.

New Koi from Niigata **Arrived the End** of October

See our NEW ARRIVALS page. If you see a koi you want, call us to have it reserved.

18122 Mt. Washington St. Fountain Valley CA 92708

Store Hours: Mon - Sat., 10:30am-5:00pm Closed on Sundays





POND KOI • SHOW QUALITY KOI 2000 KOI on display from 3" to 30"

Specializing in hard to find varieties

- KOI FOOD
- SUPPLIES
- EQUIPMENT
- CONSULTATION




Terry & Koren Harrison 5580 / 5582 Rio Road Riverside, CA 92509

(951) 369-9998

COMPUTER REPAIR & SERVICE



Special Service Pkg. Available (Commercial & Residentail)



- Remove viruses & Malware
- · Install security protection
- · Maintain & manage computer via remote access
- Train you in Windows applications
- Backup and data recovery
- · Will be your IT consultant
- Troubleshoot any hardware
- · Cell phone apps installation & training
- Expert staff with over 30 years experience



Linda Kushner 951-333-4147

lindakushner1@gmail.com

Valid wicoupon only . Not valid wiother offers



Koi Organisation International

Current Accurate Useful



What New Year's Resolutions should YOU be making as a Koi Keeper?

https://koiorganisationinternational.org/koiarticles/koi-keepers-new-years-resolutions

Enter our Monthly Contests, win a MUG!



New chance to win each month! http://koiorganisationinternational.org/fun-koicontest

If you don't have a K.O.I. Guide – GET ONE by becoming a Member.

https://koiorganisationinternational.org/product/me mbership-koi-guide

K.O.I. funds KHV research at OSU

Better infection control at Koi Shows

How can you help your KOI CLUB to be Successful?

The "Big Three" of a successful club:

- Learning about koi
- Socializing with other koi folks
- Minimizing conflict

Read the Article to Learn More:

https://koiorganisationinternational.org/koiarticles/fixing-your-club



Let Your Club Know about K.O.I.

Give Your Club a Presentation on K.O.I.
Get a FREE Individual Membership
We will provide the presentation and tech help
For details, Contact: pattist@snet.net

On the KOI website



KHV White Paper by Dr. Ling Jin

http://koiorganisationinternational.org/koiarticles/khv-testing

NEW Blog Posts! (Over 650 Available!)

Humor? - You Just Don't Get It!

Vegetative Filters by Syd Mitchell
Research Study about Wild Carp

Azomite - a New Feed Additive

New Book - the Genetics of Color

A New Study about Carp Edema Virus (CEV)



PROFESSIONAL QUALITYKOI FOOD

. DOES NOT CLOUD WATER

. EASY DIGESTION

. IMMUNE SUBSTANCE ADDED

. COLOR ENHANCING





ISO 9001:2000 REGISTERED (UKAS,ANAB) YOUR QUALITY ASSURANCE

Aqua Delite®

FREEZE DRIED SHRIMPS & FREEZE DRIED SILKWORM PUPAE



. HIGH IN PROTEIN AND NATURAL NUTRIENTS

WATER FISH

- . GOOD SUBSTITUTE FOR LIVE AND FROZEN FOOD . FOR FRESH OR SALT
 - . HIGH IN PROTEIN FOR RAPID GROWTH
 - . BETTER SLIME PROTECTION
 - . HELPS TO RESIST BACTERIA AND PARASITES

© 2012 Up Right Trading Corp. All Right Reserved.

DISTRIBUTED BY: UP RIGHT TRADING CORP.

TEL: 626-579-0578

TOLL FREE: 877-424-3364

E-MAIL: sales@uprighttrading.com

KOI EVENTS



KOI SHOW



The KOI CLUB of SAN DIEGO

Invites You to Their 32nd Annual Koi Show March 2 & 3, 2019 Del Mar Fairgrounds Activity Center Exhibit Hours Saturday: 9am - 4pm

Saturday: 9am - 4pm Sunday: 9am – 2pm

Show Chairman — Matt Rhoades show@koicsd.org Entrant Chairman — Jack Chapman

entrant@koicsd.org

Vendor Chairman — Greg Ruth

vendor@koicsd.org


For more information on the show,

please check out our website at

koiclubofsandiego.org














Hikari On DECADA



J A N	21	Total Lunar Eclipse ~ Blood Moon / Starts about 10:36 pm EST Sunday, Jan. 20; total eclipse phase starts about 12:41am Jan. 21. <i>Workday tomorrow</i> !
	14	IKS AUCTION MEETING ~ 3pm / Hosted by Ed Kushner, 1556 Vandagriff Way, Corona 92883 ~ 951.520.0092
	27	IKS POTLUCK MEETING ~ 2-5pm / Hosts: Larry & Debby Leverett , 5349 Jasper Lane, Riverside 92506 / Info, call Debby at 951.781.3887
	3	Super Bowl LIII ~ at Atlanta, GA
	10	IKS BOARD MEETING ~5pm / Host: Ed & Louise Broomfield, 427 Lee Ave, Claremont / Interested members welcome, please call 909.519.7026
	14	Valentines Day
	18	Presidents' Day PRESIDENTS' DAY
	24	IKS POTLUCK MEETING ~ 2-5pm / Host: TBA
	1-2	Pechanga Wine Festival & Chocolate Decadence -~ Friday, 7-10pm; Saturday, 1-5pm / starting at \$35 / info & tickets at www.pechanga.com/entertain
	2-3	32nd KCSD Koi Show ~ Activity Center, Del Mar Show Grounds, San Diego / Saturday 9am- 4pm; 5pm Awards Banquet / Sunday 9am-2pm / Free + parking
	10	IKS BOARD MEETING ~5pm / Hosts: Larry & Debby Leverett, 5349 Jasper Lane, Riverside 92506 / Interested Members welcome, call 951.781.3887 ~ Daylight Savings: spring forward!
	16- 17	ZNA SoCal 45th Annual Koi Show ~ Gardena Civic Center / Saturday 10am-5pm, Banquet / Sunday 10am-3pm / Auction / Free; open to public. Info: alandds@earthlink.net or znasocal.org
	24	IKS POTLUCK MEETING ~ 2-5pm / Host: TBA
	1	April Fools' Day
	13- 14	Riverside Flower Show & Garden Tour ~ Elks Club, 6166 Brockton Ave. / Friday: IKS Set-up 4pm; Saturday: Gardens 10am-4pm; Show 1-6pm / Sunday: Gardens & Show 10am-4pm
	6-7	ZNA NorCal Show ~ Wyndham Garden San Jose- Silicon Valley Hotel / Info: nishikigoi.org/Events
	7	IKS BOARD MEETING ~5pm / Host: Brenda Aker
	21	Easter Sunday Christ Us Rison
	28	IKS POTLUCK MEETING ~ 2-5pm / Hosts: TBA / Voting for Koi of the Year & Koi Person of the Year



INLAND KOI SOCIETY 5198 ARLINGTON AVE., #146 RIVERSIDE, CA 92504

Return Service Requested







Larry's other hobby ~ orchids





Left: Just inside the gate and to the left is the QT, built into the corner wall and shaded along with the orchid house....

Visit our website: www.inlandkoisociety.org